EXCELLENT POSITIONING MEETS SUPERIOR HANDLING

Genie® engine-powered articulating Z^{T} -booms provide lifting versatility with a stunning combination of up, out and over positioning capabilities and extensive outreach. They also offer high ground clearance, two- or four-wheel drive options and rough terrain features for easy travel over irregular ground. Ideal for outdoor construction and industrial applications, these units have working heights between 40 ft 6 in (12.52 m) and 66 ft 4 in (20.39 m) and reach out a maximum of 22 ft 3 in (6.78 m) to 36 ft 3 in (11.05 m).



JOB SITE ACCESS

The Z[™]-boom design provides lifting versatility with "up and over" positioning and excellent outreach. A tight turning radius and zero tailswing allow unmatched maneuverability in confined work areas.




PERFORMANCE AND TERRAINABILITY

Get the job done faster and more efficiently with a powerful combination of speed and gradeability. Genie's full-time positive drive traction system and active oscillating axle work together based on ground conditions to help keep the machine moving without losing traction on rough terrain (oscillating axle optional on some models. Not available on Z™-34/22 IC).



Genie was the first in the industry to introduce the rotating jib.





CHOICE AND VERSATILITY

Choose from two- and four-wheel drive, engine, platform, axle and tire options for the best configuration to meet your specific job site requirements. Need extra-rugged performance? Rough terrain models are excellent for traveling (stowed) over irregular or bumpy ground to a worksite.

ROUGH TERRAIN MODELS AVAILABLE

Z[™]-34/22 IC

Z[™]-**45/25 IC** NARROW Z[™]-45/25J IC NARROW Z[™]-45/25 RT

Z™-45/25J RT

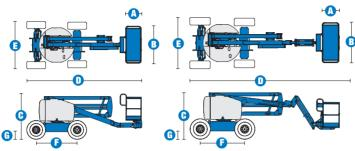
Z[™]-60/34

SELF-PROPELLED ARTICULATING BOOMS

Z™-45/25 RT & Z™-45/25J RT



Specifications



MODELS	Z™-45/25 RT		Z™-45/2	5J RT
MEASUREMENTS	US	Metric	US	Metric
Working height maximum*	51 ft 11 in	16.00 m	52 ft 2 in	16.07 m
Platform height maximum	45 ft 11 in	14.00 m	46 ft 2 in	14.07 m
Horizontal reach maximum	25 ft	7.62 m	25 ft 1 in	7.65 m
Up and over clearance maximum	23 ft 6 in	7.16 m	23 ft 6 in	7.16 m
Platform length	2 ft 6 in	.76 m	2 ft 6 in	.76 m
B Platform width	6 ft	1.83 m	6 ft	1.83 m
Height - stowed	6 ft 11 in	2.11 m	6 ft 11 in	2.11 m
D Length - stowed	18 ft 3 in	5.56 m	22 ft 5 in	6.83 m
■ Width	7 ft 6 in	2.29 m	7 ft 6 in	2.29 m
 Wheelbase	6 ft 8 in	2.03 m	6 ft 8 in	2.03 m
Ground clearance - center	1 ft 3.5 in	.39 m	1 ft 3.5 in	.39 m

PRODUCTIVITY						
Lift capacity	500 lbs	227 kg	500 lbs	227 kg		
Platform rotation	180°		160°			
Vertical Jib rotation	_		135°			
Turntable rotation	355° non-cor	355° non-continuous		355° non-continuous		
Turntable tailswing	zero		zero			
Drive speed - stowed	5.0 mph	8.0 km/h	5.0 mph	8.0 km/h		
Drive speed - raised **	0.68 mph	1.1 km/h	0.61 mph	1.0 km/h		
Gradeability - 2WD - stowed***	30%		30%			
Gradeability - 4WD - stowed***	45%		45%			
Turning radius - inside	5 ft 6 in	1.70 m	5 ft 6 in	1.70 m		
Turning radius - outside	14 ft 9 in	4.50 m	14 ft 9 in	4.50 m		
Controls	12 V DC prop	12 V DC proportional		12 V DC proportional		
Tires	355/55 D625	355/55 D625		355/55 D625		

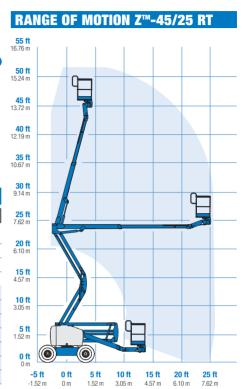
POWER				
Power source	Deutz diese	Ford DSG-423 4 cylinder gas/LPG 75 hp (56 kW) Deutz diesel D2011L03i 3 cylinder diesel 48 hp (35. Perkins diesel 404-D22 4 cylinder diesel 51 hp (38		
Auxiliary power unit	12 V DC		12 V DC	
Hydraulic tank capacity	24 gal	90.8 L	24 gal	90.8 L
Fuel tank capacity	17 gal	64.4 L	17 gal	64.4 L

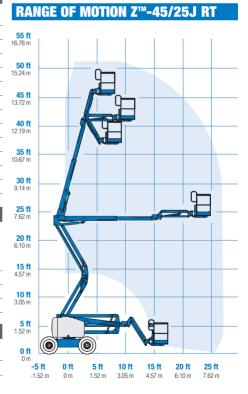
WEIGHT***				
2WD	13,675 lbs	6,203 kg	14,300 lbs	6,486 kg
4WD	13,875 lbs	6,294 kg	14,500 lbs	6,577 kg

STANDARDS COMPLIANCE

ANSI A92.5, CSA B354.4, CE Compliance, AS 1418.10

- *The metric equivalent of working height adds 2 m to platform height. U.S. adds 6 ft to platform height.
- "In lift mode (platform raised), the machine is designed to operate on firm, level surfaces only.
 ""Gradeability applies to driving on slopes. See operator's manual for details regarding slope ratings.
 ""Weight will vary depending on options and/or country standards.







SELF-PROPELLED ARTICULATING BOOMS Z™-45/25 RT & Z™-45/25J RT

Features

EASILY CONFIGURED TO MEET YOUR NEEDS

PLATFORM OPTIONS

- Steel 6 ft (1.83 m) (standard)
- Steel 4 or 5 ft (1.22 or 1.52 m)
- Steel 6 ft (1.83 m) tri-entry**

JIB OPTIONS

- Non-iib
- 5 ft (1.52 m) jib boom

POWER OPTIONS

- Ford gas/LPG 75 hp (56 kW)
- Deutz diesel 48 hp (35.8 kW)
- Perkins diesel 51 hp (38 kW)

DRIVE OPTIONS

- 2WD
- 4WD

AXLE OPTIONS

- Active oscillation (standard on 4WD)
- Non-oscillating

TIRE OPTIONS

- Rough terrain air-filled (standard)
- · Rough terrain foam-filled
- · Rough terrain non-marking (air or foam-filled)
- · High flotation
- · Sealant treated air-filled

STANDARD FEATURES

MEASUREMENTS

ZTM-45/25 RT

- 51 ft 11 in (16.00 m) working height
- 25 ft (7.62 m) horizontal reach
- 23 ft 6 in (7.16 m) up and over clearance
- Up to 500 lb (227 kg) lift capacity

Z™-45/25J RT

- 52 ft 2 in (16.07 m) working height
- 25 ft 1 in (7.65 m) horizontal reach
- 23 ft 6 in (7.16 m) up and over clearance
- Up to 500 lb (227 kg) lift capacity

PRODUCTIVITY

- Self-leveling platform
- Hydraulic platform rotation
- Fully proportional controls
- Drive enable
- · AC power cord to platform
- Horn
- Hour meter
- Tilt alarm
- Descent alarm
- 355° non-continuous turntable rotation
- · Positive traction drive
- Two speed wheel motors

POWER

- · All engines are emissions compliant
- 12 V DC auxiliary power
- Engine protection package
- · Deutz intake air heater
- Swing out engine tray



OPTIONS & ACCESSORIES

PRODUCTIVITY

- · Platform swing gate
- Half mesh platform inserts with swing gate
- · Platform top auxiliary rail
- Air line to platform
- Thumb rocker steer
- Fire resistant hydraulic oil
- Biodegradable hydraulic oil
- Standard aircraft protection package*
- Deluxe aircraft protection package*
- · Basic hostile environment kit
- Tool tray
- Fluorescent tube caddy
- Pipe cradle (pair)
- Alarm package
- Panel cradle package
- · Platform work lights
- Front driving lights
- · Lockable platform control box cover
- Tow package

POWER

- Engine gauge package
- AC generator packages (110V/60Hz, 3000W or 220V/50Hz, 2500W
- Cold Weather Packages
- Arctic Packages
- Diesel scrubber/spark arrestor muffler
- · Diesel spark arrestor muffler
- LPG tank 33.5 lb (15.19 kg) capacity
- · Additional LPG tank with carrier
- · Retained key selector switch

* Reduces platform capacity to 440 lbs ** Not available on CE machines

Working At Height Limited

(Southern Office) **Amberley Court** Old Elstead Road Milford Surrey GU8 5EB

Tel: 01483 415 410 Fax: 01483 417 719

Working At Height Limited

(Northern Office) The Portergate Ecclesall Road Sheffield South Yorkshire S11 8NX

Tel: 0114 209 6206 Fax: 0114 209 6001

Suppliers of:

Powered Access Platforms Aerial Work Platforms Runabout Access Platforms Scissor Lifts Articulating Boom Access Platforms Telescopic Boom Access Platforms Material Lifts Telehandlers **MEWPS Training**